
## K-LITE





## **Technical Specifications**

General		L
ID	: 4414	Li
System Wattage	: 30W LED	С
Driver Integral	: Constant Current	LI
Input Voltage	: 230-240Vac	
Frequency	: 50-60 Hz	D
Operating Voltage	:100-277Vac	P
Operating Temperature	:-15°C~+50°C	P
Physical		TI SI

## Body

Diffuser Mounting Finish

> 8 BIS

((

(\_\_\_\_\_

IP65

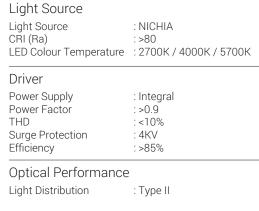
: Extruded Aluminium
: Polycarbonate Optical Lens
: Surface - Wall
: Powder Coated
Graphite Grey / Jet Black
Anthracite Grev

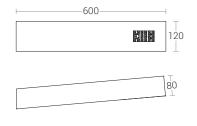
>60,000h L70 B10

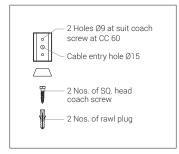
IK09

SDCM ≤ 3

100-277\







Note : It is our constant endeavor to upgrade the performance of our products. For the latest technical information, IES files and product updates please refer to the website at www.klite.in